Referendum Option #1: Emerson + Spence

Proposed Boundaries

Hamilton* Emerson + Spence University of Wisconsin-La Crosse iverside International Friendship Gardens Riverside Park Granda Bluff Pa

Hogan Site



-\$1.6M

Parameters

Parameter	
D-f	:+.

Deferred Maintenance Minimize Impact Minimize Impact/Accessible Schools Accessible Schools

New or Improved Building

Budget Deficit

Metric Reduced deferred maintenance \$6,323,593 Students changing to a new site 628 Students changing site: closer to the new site 57% Students impacted: within one mile of school 81% -> 89% Students impacted: at new building or same site 78%

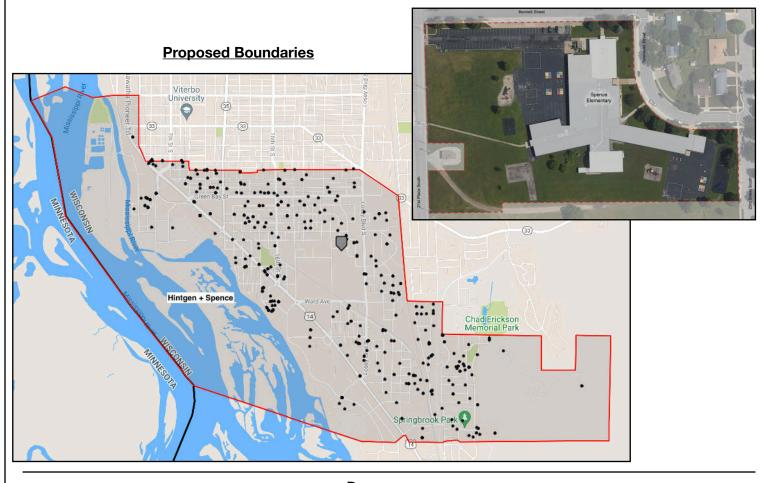
Demographics

Remaining structural budget deficit

Elementary	Enrollment	Capacity	% F/R	% Of Color	% SPED	% 1 Mile	% 2 Miles	Bussing Eligible
Emerson + Spence	491	550	45%	27%	18%	85%	100%	0
Hamilton*	310	418	86%	58%	27%	99%	100%	0
Hintgen	228	447	76%	54%	14%	62%	77%	111
North Woods	227	397	63%	49%	19%	13%	20%	204
Northside	334	549	85%	58%	28%	94%	100%	0
Southern Bluffs	279	415	36%	13%	18%	48%	93%	254
State Road	280	397	45%	21%	14%	77%	88%	121
Summit	258	414	56%	30%	14%	22%	68%	123

Referendum Option #2: Hintgen + Spence

Spence Site



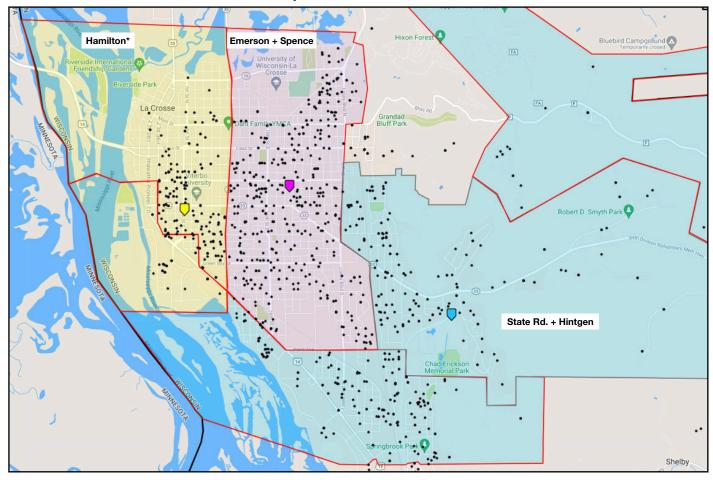
Parameters

Parameter	Indicator	Metric
Deferred Maintenance	Reduced deferred maintenance	\$4,315,315
Minimize Impact	Students changing to a new site	294
Minimize Impact/Accessible Schools	Students changing site: closer to the new site	43%
Accessible Schools	Students impacted: within one mile of school	67% —> 59%
New or Improved Building	Students impacted: at new building or same site	100%
Budget Deficit	Remaining structural budget deficit	-\$1.6M

Elementary	Enrollment	Capacity	% F/R	% Of Color	% SPED	% 1 Mile	% 2 Miles	Bussing Eligible
Spence + Hintgen	485	550	67%	43%	19%	59%	100%	113
Emerson	290	466	32%	21%	19%	80%	100%	0
Hamilton	244	418	88%	64%	31%	95%	100%	0
North Woods	227	397	63%	49%	19%	13%	20%	204
Northside	334	549	85%	58%	28%	94%	100%	0
Southern Bluffs	279	415	36%	13%	18%	48%	93%	254
State Road	280	397	45%	21%	14%	77%	88%	121
Summit	258	414	56%	30%	14%	22%	68%	123

Referendum #1 & Hintgen + State Road

Proposed Boundaries



Parameters

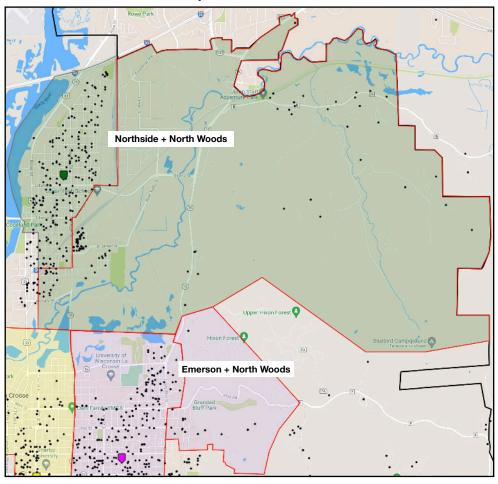
Parameter
Deferred Maintenance
Minimize Impact
Minimize Impact/Accessible Schools
Accessible Schools
New or Improved Building
Budget Deficit

<u> </u>	
Indicator	Metric
Reduced deferred maintenance	\$7,228,571
Students changing to a new site	945
Students changing site: closer to the new site	57%
Students impacted: within one mile of school	79% —> 74%
Students impacted: at new building or same site	78%
Remaining structural budget deficit	-\$0.6M

Elementary	Enrollment	Capacity	% F/R	% Of Color	% SPED	% 1 Mile	% 2 Miles	Bussing Eligible
Emerson + Spence	491	550	45%	27%	18%	85%	100%	0
Hamilton*	373	418	86%	60%	26%	99%	100%	43
State Rd + Hintgen	448	450	52%	31%	16%	47%	96%	211
North Woods	227	397	63%	49%	19%	13%	20%	204
Northside	334	549	85%	58%	28%	94%	100%	0
Southern Bluffs	279	415	36%	13%	18%	48%	93%	254
Summit	258	414	56%	30%	14%	22%	68%	123

Referendum #1 & Close North Woods

Proposed Boundaries



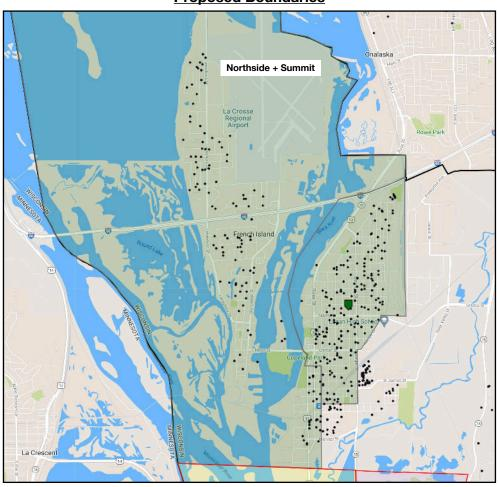
Parameters

<u> </u>	
Indicator	Metric
Reduced deferred maintenance	\$7,074,682
Students changing to a new site	809
Students changing site: closer to the new site	63%
Students impacted: within one mile of school	60% —> 85%
Students impacted: at new building or same site	64%
Remaining structural budget deficit	-\$0.6M

Elementary	Enrollment	Capacity	% F/R	% Of Color	% SPED	% 1 Mile	% 2 Miles	Bussing Eligible
Emerson + Spence	518	550	43%	26%	17%	83%	100%	0
Hamilton*	310	418	86%	58%	27%	99%	100%	0
Northside + North Woods	525	550	78%	50%	24%	80%	92%	42
Hintgen	228	447	76%	54%	14%	62%	77%	111
Southern Bluffs	279	415	36%	13%	18%	48%	93%	254
State Road	280	397	45%	21%	14%	77%	88%	121
Summit	258	414	56%	30%	14%	22%	68%	123

Referendum #1 & Close Summit

Proposed Boundaries



Parameters

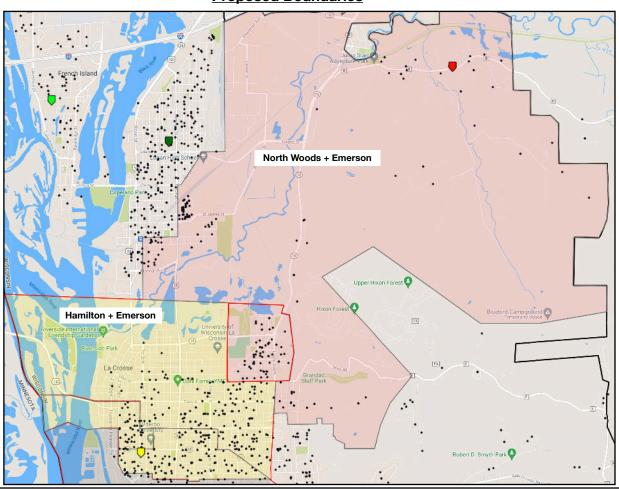
Parameter
Deferred Maintenance
Minimize Impact
Minimize Impact/Accessible Schools
Accessible Schools
New or Improved Building
Budget Deficit

Indicator	Metric
Reduced deferred maintenance	\$8,307,745
Students changing to a new site	840
Students changing site: closer to the new site	51%
Students impacted: within one mile of school	71% —> 77%
Students impacted: at new building or same site	58%
Remaining structural budget deficit	-\$0.6M

Elementary	Enrollment	Capacity	% F/R	% Of Color	% SPED	% 1 Mile	% 2 Miles	Bussing Eligible
Emerson + Spence	491	550	45%	27%	18%	85%	100%	0
Hamilton*	310	418	86%	58%	27%	99%	100%	0
Northside + Summit	554	550	66%	44%	21%	78%	87%	146
Hintgen	228	447	76%	54%	14%	62%	77%	111
North Woods	227	397	63%	49%	19%	13%	20%	204
Southern Bluffs	279	415	36%	13%	18%	48%	93%	254
State Road	280	397	45%	21%	14%	77%	88%	121

Referendum #2 & Close Emerson

Proposed Boundaries



Parameters

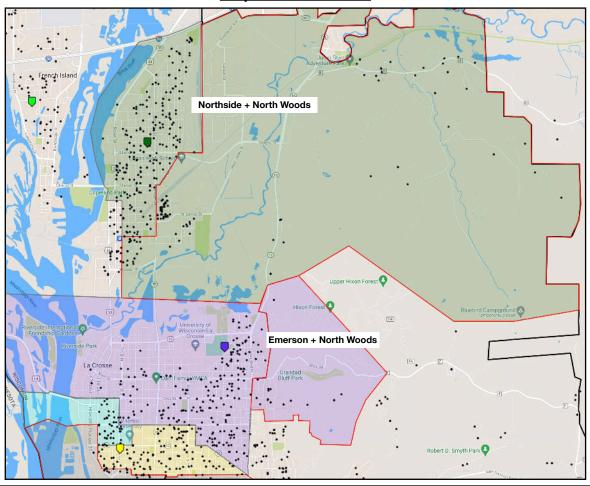
Parameter
Deferred Maintenance
Minimize Impact
Minimize Impact/Accessible Schools
Accessible Schools
New or Improved Building
Budget Deficit

Indicator	Metric
Reduced deferred maintenance	\$7,228,571
Students changing to a new site	643
Students changing site: closer to the new site	44%
Students impacted: within one mile of school	69% —> 53%
Students impacted: at new building or same site	58%
Remaining structural budget deficit	-\$0.6M

Elementary	Enrollment	Capacity	% F/R	% Of Color	% SPED	% 1 Mile	% 2 Miles	Bussing Eligible
Hamilton + Emerson	421	418	47%	40%	25%	73%	100%	0
Spence + Hintgen	485	550	67%	43%	19%	59%	100%	112
North Woods + Emerson	376	397	53%	34%	17%	9%	14%	236
Northside	334	549	85%	58%	28%	94%	100%	0
Southern Bluffs	279	415	36%	13%	18%	48%	93%	254
State Road	280	397	45%	21%	14%	77%	88%	121
Summit	258	414	56%	30%	14%	22%	68%	123

Referendum #2 & Close North Woods

Proposed Boundaries



Parameters

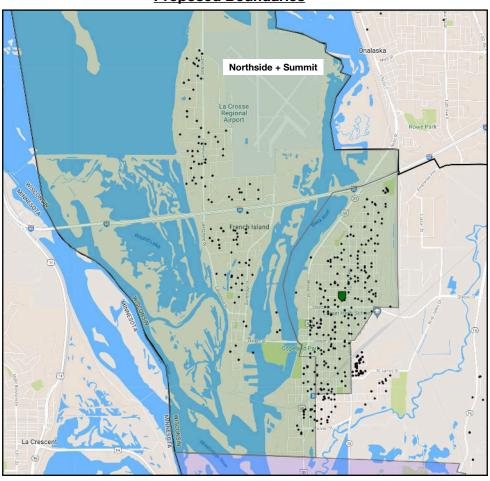
Parameter
Deferred Maintenance
Minimize Impact
Minimize Impact/Accessible Schools
Accessible Schools
New or Improved Building
Budget Deficit

Indicator	Metric
Reduced deferred maintenance	\$5,066,404
Students changing to a new site	475
Students changing site: closer to the new site	44%
Students impacted: within one mile of school	73% —> 72%
Students impacted: at new building or same site	58%
Remaining structural budget deficit	-\$0.6M

Elementary	Enrollment	Capacity	% F/R	% Of Color	% SPED	% 1 Mile	% 2 Miles	Bussing Eligible
Spence + Hintgen	485	550	67%	43%	19%	59%	100%	113
Emerson + North Woods	312	466	37%	20%	20%	82%	100%	2
Northside + North Woods	525	550	78%	50%	24%	80%	92%	42
Hamilton	244	418	88%	64%	31%	95%	100%	0
Southern Bluffs	279	415	36%	13%	18%	48%	93%	254
State Road	280	397	45%	21%	14%	77%	88%	121
Summit	258	414	56%	30%	14%	22%	68%	123

Referendum #2 & Close Summit

Proposed Boundaries



Parameters

<u> </u>	
Indicator	Metric
Reduced deferred maintenance	\$6,299,467
Students changing to a new site	481
Students changing site: closer to the new site	57%
Students impacted: within one mile of school	71% —> 59%
Students impacted: at new building or same site	62%
Remaining structural budget deficit	-\$0.6M

Elementary	Enrollment	Capacity	% F/R	% Of Color	% SPED	% 1 Mile	% 2 Miles	Bussing Eligible
Spence + Hintgen	485	550	67%	43%	19%	59%	100%	113
Northside + Summit	554	550	66%	44%	21%	78%	87%	146
Emerson	290	466	32%	21%	19%	80%	100%	0
Hamilton	244	418	88%	64%	31%	95%	100%	0
North Woods	227	397	63%	49%	19%	13%	20%	204
Southern Bluffs	279	415	36%	13%	18%	48%	93%	254
State Road	280	397	45%	21%	14%	77%	88%	121